



VHB Series

Smooth Body • Dust Free • Waterproof Sensor pluggable intelligent design, Easy to upgrade









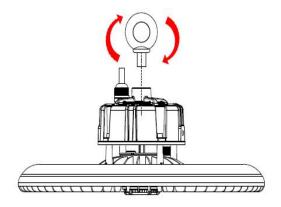




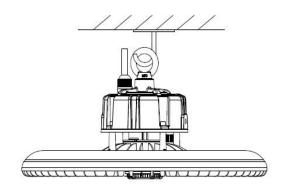




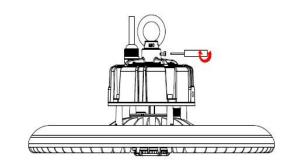
Installation Instructions



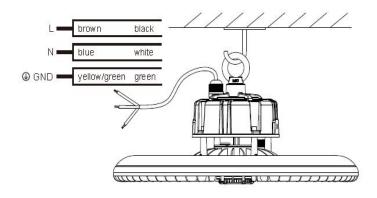
1. Install the eyebolt into the fixture



2. Secure the eyebolt with the locking screw.



3. Attach the eyebolt to a secure structure.



4. Connect the fixture input leads to the supply wire leads.